# **3D Printing of Organs or Tissuess** for Medical Training & Surgeries

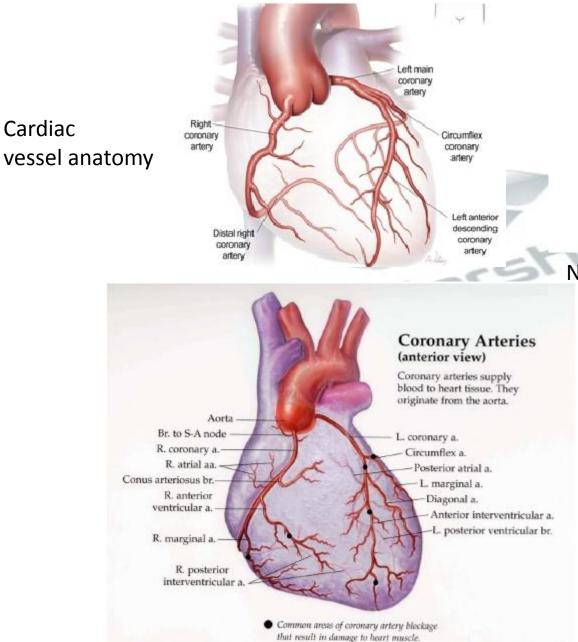
- Heart
- mdersharem Stomach
- Liver
- Tumor

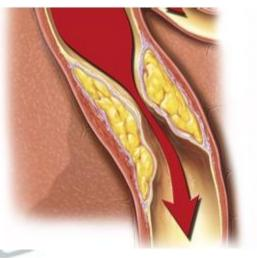
Doctors hope to have 3D printed solid models with detailed 3D structures for them to make operation plans and improve surgeries.

13 March 2015

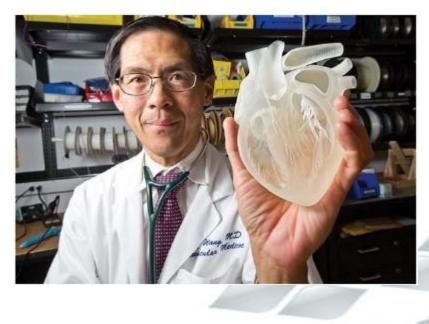
## Coronary Artery Disease and Coronary Bypass Surgery

https://www.bcm.edu/healthcare/care-centers/cardiothoracic/procedures/coronary-artery-disease-coronary-bypass



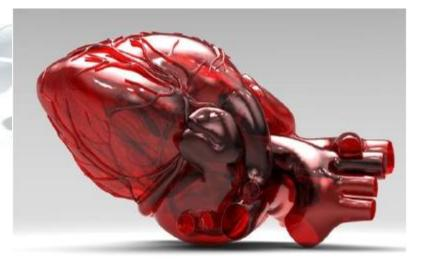


#### Narrowing of the coronary artery





http://www.bizjournals.com/sanjose/printedition/2013/07/05/charting-the-heart-with-3-dprinting.html?s=image\_gallery



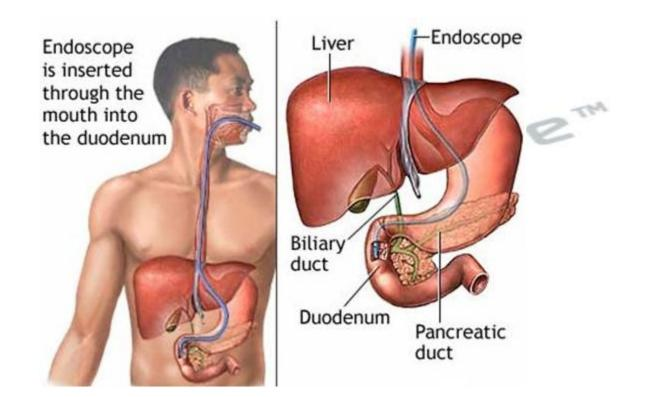
http://wonderfulengineering.com/3d-printed-heartsaves-the-life-of-a-14-month-old-kid/

https://oaklandnorth.net/2013/10/21/oakland-3d-printing-company-takes-production-industry-by-storm/

## Endoscopic ultrasound (EUS)-guided biliary drainage (BD)

(Endoscopic retrograde cholangiography, ERCP)

(胆汁引流)



**Background:** EUS-guided biliary drainage (EUS-BD) has emerged as an alternative rescue method in patients with failed ERCP. Opportunities for teaching and training are limited because of a low case volume at most centers.

### Thank you for using Wondershare PDF Converter Pro.

You can only convert up to 5 pages in the trial version.

To get the full version, please purchase the program here:

http://cbs.wondershare.com/go.php?pid=840&m=db